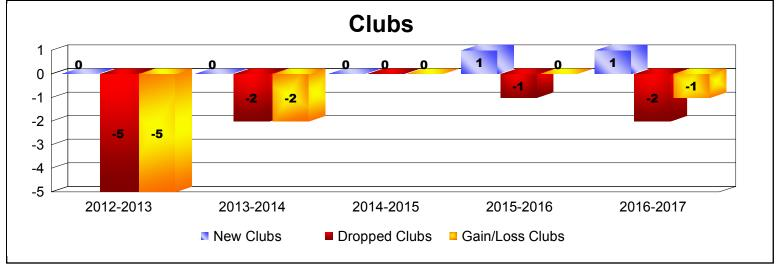
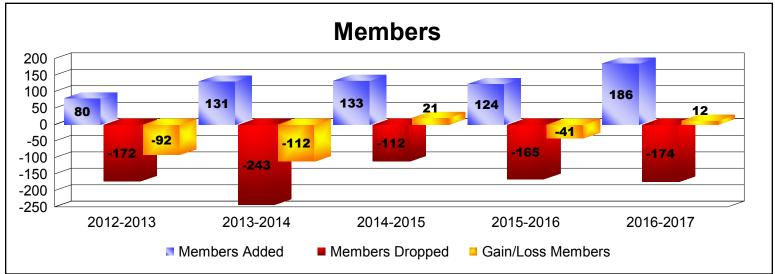
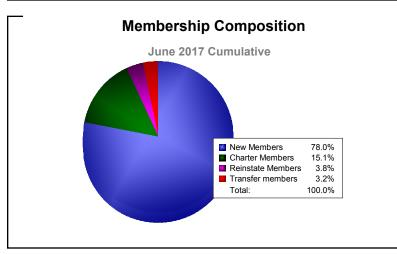
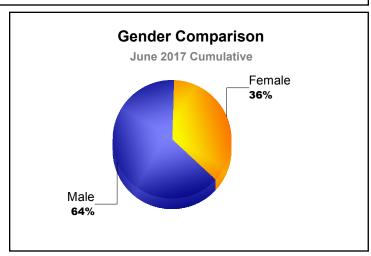
District 5 NW As of June 2017 Cumulative

Year	New Clubs	Dropped Clubs	Gain/ Loss Clubs	New Members	Charter Members	Reinstate Members	Transfer Members	Total Member Added	Total Members Dropped	Gain/ Loss Members
2012-2013	0	-5	-5	71	1	3	5	80	-172	-92
2013-2014	0	-2	-2	89	6	31	5	131	-243	-112
2014-2015	0	0	0	118	1	7	7	133	-112	21
2015-2016	1	-1	0	91	29	3	1	124	-165	-41
2016-2017	1	-2	-1	145	28	7	6	186	-174	12
Average	0	-2	-2	103	13	10	5	131	-173	-42









MBR0065 Page 1 of 1 7/21/2017 12:48:17PM